

WHO Library Cataloguing-in-Publication Data

Psychological first aid: Guide for field workers

- 1. Crisis intervention methods. 2. Disasters. 3. Emergency medical services.
- 4. Adaptation, psychological. 5. First aid psychology, psychosocial.
- 6. Stress disorders, traumatic psychology. 7. Manuals.

I. World Health Organization. II. War Trauma Foundation. III. World Vision International.

ISBN 978 92 4 154820 5

(NLM classification: WM 401)

© World Health Organization 2011

All rights reserved. Publications of the World Health Organization are available on the WHO web site (www.who.int) or can be purchased from WHO Press, World Health Organization, 20 Avenue Appia, 1211 Geneva 27, Switzerland (tel.: +41 22 791 3264; fax: +41 22 791 4857; email: bookorders@who.int). Requests for permission to reproduce or translate WHO publications – whether for sale or for non-commercial distribution – should be addressed to WHO Press through the WHO website (http://www.who.int/about/licensing/copyright_form/en/index.html).

The designations employed and the presentation of the material in this publication do not imply the expression of any opinion whatsoever on the part of the World Health Organization concerning the legal status of any country or territory or of its authorities, or concerning the delimitation of its frontiers or boundaries. The mention of specific companies, products or references does not imply that they are endorsed or recommended by the World Health Organization in preference to others of a similar nature that are not mentioned.

All reasonable precautions have been taken by the World Health Organization to verify the information contained in this publication. However, the published material is being distributed without warranty of any kind, either expressed or implied. The responsibility for the interpretation and use of the material lies with the reader. In no event shall the World Health Organization be liable for damages arising from its use.

Suggested citation: World Health Organization, War Trauma Foundation and World Vision International (2011). Psychological first aid: Guide for field workers. WHO: Geneva.

For feedback or questions on technical aspects of this publication, please contact:

- Dr Mark van Ommeren, Department of Mental Health and Substance Abuse, World Health Organization, 20 Avenue Appia, 1211 Geneva 27, Switzerland (email: vanommerenm@who.int, tel: +41-22-791-2111);
- Dr Leslie Snider, Senior Programme Advisor, War Trauma Foundation, Nienoord 5, 1112 XE Diemen, the Netherlands (email: l.snider@wartrauma.nl, tel: +31-20-6438538).
- Alison Schafer, Senior Program Advisor, Mental Health and Psychosocial Support, Humanitarian and Emergency Affairs Team, World Vision Australia. 1 Vision Drive, Burwood East, Victoria, 3151, Australia (email: alison.schafer@worldvision.com.au, tel: +61-3-9287-2233)

This document provides technical guidance to implement the WHO Mental Health Global Action Programme (mhGAP).

Psychological first aid: Guide for field workers

FOREWORD

When terrible things happen in our communities, countries and the world, we want to reach out a helping hand to those who are affected. This guide covers **psychological first aid** which involves humane, supportive and practical help to fellow human beings suffering serious crisis events. It is written for people in a position to help others who have experienced an extremely distressing event. It gives a framework for supporting people in ways that respect their dignity, culture and abilities. Despite its name, psychological first aid covers both social and psychological support.

Perhaps you are called upon as a staff member or volunteer to help in a major disaster, or you find yourself at the scene of an accident where people are hurt. Perhaps you are a teacher or health worker talking with someone from your community who has just witnessed the violent death of a loved one. This guide will help you to know the most supportive things to say and do for people who are very distressed. It will also give you information on how to approach a new situation safely for yourself and others, and not to cause harm by your actions.

Psychological first aid has been recommended by many international and national expert groups, including the Inter-Agency Standing Committee (IASC) and the Sphere Project. Psychological first aid is an alternative to psychological debriefing. In 2009, the World Health Organization's (WHO) mhGAP Guidelines Development Group evaluated the evidence for psychological first aid and psychological debriefing. They concluded that psychological first aid, rather than psychological debriefing, should be offered to people in severe distress after being recently exposed to a traumatic event.

This guide was developed in order to have widely agreed upon psychological first aid materials for use in low and middle income countries. The information we have given here is a model only. You will need to adapt it appropriately to the local context and the culture of the people you will help.

This guide – endorsed by many international agencies – reflects the emerging science and international consensus on how to support people in the immediate aftermath of extremely stressful events.

C1		~	
\he	kh∩	r 🔌 🔿	(enn

Director

Department of Mental Health and Substance Abuse

World Health Organization

Stefan Germann

Director

Learning and Partnerships, Global Health Team

World Vision International

Marieke Schouten

Director

War Trauma Foundation

ACKNOWLEDGEMENTS

Writing and Editorial Team

Leslie Snider (War Trauma Foundation, WTF). Mark van Ommeren (World Health Organization, WHO) and Alison Schafer (World Vision International, WVI).

Steering Group (alphabetical)

Stefan Germann (WVI), Erin Jones (WVI), Relinde Reiffers (WTF), Marieke Schouten (WTF), Shekhar Saxena (WHO), Alison Schafer (WVI), Leslie Snider (WTF), Mark van Ommeren (WHO).

Artwork Team

Illustrations by Julie Smith (PD Consulting). Artwork and design by Adrian Soriano (WVI). Artwork coordination by Andrew Wadey (WVI).

Funding

World Vision International


Endorsement

This document has been endorsed by 23 international agencies (see names with logos on front and back cover) as well as Médecins Sans Frontières (MSF).

Contributors and Reviewers


Numan Ali (Baghdad Teaching Hospital, Irga), Amanda Allan (Mandala Foundation, Australia), Abdalla Mansour Amer (United Nations Department of Safety and Security), Mary Jo Baca (International Medical Corps, Jordan), Nancy Baron (Global Psycho-Social Initiatives, Egypt), Pierre Bastin (Médecins Sans Frontières, Switzerland), Nancy Beaudoin (Consultant, France), Endry van den Berg (War Child Holland, the Netherlands). Elsa Berglund (Church of Sweden, Sweden). Sandra Bernhardt (Action Contre le Faim, France). Cecile Bizouerne (Action Contre le Faim, France), Margriet Blaauw (War Child Holland, the Netherlands), Martha Bragin (CARE, USA), Maria Bray (Terre des Hommes, Switzerland), Chris Brewin (University College London, United Kingdom), Melissa Brymer (National Center for Child Traumatic Stress, USA), Susie Burke (Australian Psychological Society, Australia), Sonia Chehil (Dalhousie University, Canada). Eliza Cheung (Chinese University of Hong Kong, People's Republic of China), Tatyana Chshieva (Dostizhenia Achievements Foundation, Russian Federation), Laetitia Clouin (Consultant, France), Penelope Curling (UNICEF), Jeanette Diaz-Laplante (University of West Georgia, USA), Annie Sophie Dybdal (Save the Children, Denmark), Tonka Eibs (CARE, Austria), Carina Ferreira-Borges (WHO, Republic of the Congo), Amber Gray (Restorative Resources, USA), Lina Hamdan (World Vision, Jordan), Sarah Harrison (Church of Sweden, Sweden), Michael Hayes (Save the Children, USA), Takashi Isutzu (United Nations Department of Management), Kaz de Jong (Médecins Sans Frontières, the Netherlands), Mark Jordans (HealthNet TPO, Nepal), Siobhan Kimmerle (WVI, Jordan), Patricia Kormoss (WHO, Switzerland), Unni Krishnan (Plan International, United Kingdom), Ronald Law (Department of Health, Philippines), Christine McCormick (Save the Children, United Kingdom), Amanda Melville (UNICEF), Fritha Melville (Mandala Foundation, Australia), Kate Minto (Mandala Foundation, Australia), Jonathan Morgan (Regional Psychosocial Support Initiative - REPSSI, South Africa), Kelly O'Donnell (NGO Forum for Health, Switzerland), Patrick Onyango (Transcultural Psychosocial Organization, Uganda), Pau Perez-Sales (Médicos del Mundo, Spain), Bhava Nath Poudyal (International Committee of the Red Cross, Nepal), Joe Prewitt-Diaz (American Red Cross, Puerto Rico), Megan Price (WVI, Australia), Robert Pynoos (National Center for Child Traumatic Stress, USA), Nino Makhashvili (Global Initiative on Psychiatry, Georgia), Miryam Rivera Holguin (Consultant, Peru), Sabine Rakotomalala (Terre des Hommes, Switzerland), Gilbert Reyes (National Center for Child Traumatic Stress, USA), Daryn Reichterer (Stanford University, USA), Chen Reis (WHO, Switzerland), Khalid Saeed (WHO, Egypt), Louise Searle (WVI, Australia), Marian Schilperoord (United Nations High Commissioner for Refugees, Switzerland), Guglielmo Schinina (International Organization for Migration, Switzerland), Merritt Schreiber (University of California Los Angeles, USA), Renato Souza (International Committee of the Red Cross, Switzerland), Alan Steinberg (National Center for Child Traumatic Stress, USA), Susannah Tipping (Mandala Foundation, Australia), Wietse Tol (HealthNet TPO, Nepal), Iris Trapman (Mandala Foundation, Australia), Patricia Watson (National Center for Child Traumatic Stress, USA), Inka Weissbecker (International Medical Corps, Gaza), Mike Wessells (Columbia University, USA), Nana Wiedemann (International Federation of the Red Cross, Denmark), Richard Williams (Glamorgan University, United Kingdom), M Taghi Yasamy (WHO, Switzerland), Rob Yin (American Red Cross, USA), William Yule (Children and War Foundation, United Kingdom), Doug Zatzick (University of Washington, USA).

In addition, we acknowledge the 27 anonymous respondents who participated in a survey on the need to develop this document.



FOREWORD		
ACKN	ACKNOWLEDGEMENTS	
CHAF	TER 1 UNDERSTANDING PFA	1
1.1	How do crisis events affect people?	2
1.2	What is PFA?	3
1.3	PFA: Who, when and where?	4
CHAF	TER 2 HOW TO HELP RESPONSIBLY	7
2.1	Respect safety, dignity and rights	8
2.2	Adapt what you do to take account of the person's culture	9
2.3	Be aware of other emergency response measures	11
2.4	Look after yourself	12
CHAF	TER 3 PROVIDING PFA	13
3.1	Good communication	14
3.2	Prepare – learn about the situation	16
3.3	Action principles of PFA – look, listen and link	18
3.4	Ending your help	29
3.5	People who likely need special attention	30
CHAF	TER 4 CARING FOR YOURSELF & YOUR COLLEAGUES	37
4.1	Getting ready to help	38
4.2	Managing stress: Healthy work and life habits	39
4.3	Rest and reflection	40
CHAP	TER 5 PRACTISE WHAT YOU HAVE LEARNED	41
5.1	Case scenario 1: Natural disaster	42
5.2	Case scenario 2: Violence and displacement	46
5.3	Case scenario 3: Accident	49
PSYCI	HOLOGICAL FIRST AID: POCKET GUIDE	53
REFE	RENCES & RESOURCES	55

CHAPTER 1 UNDERSTANDING PFA



IN THIS CHAPTER WE DISCUSS:

- 1.1 HOW DO CRISIS EVENTS AFFECT PEOPLE?
- 1.2 WHAT IS PFA?
- 1.3 PFA: WHO, WHEN AND WHERE?

1.1 HOW DO CRISIS EVENTS AFFECT PEOPLE?



Different kinds of distressing events happen in the world, such as war, natural disasters, accidents, fires and interpersonal violence (for example, sexual violence). Individuals, families or entire communities may be affected. People may lose their homes or loved ones, be separated from family and community, or may witness violence, destruction or death.

Although everyone is affected in some way by these events, there are a wide range of reactions and feelings each person can have. Many people may feel overwhelmed, confused or very uncertain about what is happening. They can feel very fearful or anxious, or numb and detached. Some people may have mild reactions, whereas others may have more severe reactions. How someone reacts depends on many factors, including:

- » the nature and severity of the event(s) they experience;
- » their experience with previous distressing events;
- » the support they have in their life from others;
- » their physical health;
- » their personal and family history of mental health problems;
- » their cultural background and traditions;
- » their age (for example, children of different age groups react differently).

Every person has strengths and abilities to help them cope with life challenges. However, some people are particularly vulnerable in a crisis situation and may need extra help. This includes people who may be at risk or need additional support because of their age (children, elderly), because they have a mental or physical disability, or because they belong to groups who may be marginalized or targeted for violence. Section 3.5 provides guidance for helping vulnerable people.

1.2 WHAT IS PFA?

According to Sphere (2011) and IASC (2007), psychological first aid (PFA) describes a humane, supportive response to a fellow human being who is suffering and who may need support. PFA involves the following themes:

- » providing practical care and support, which does not intrude;
- » assessing needs and concerns;
- » helping people to address basic needs (for example, food and water, information);
- » listening to people, but not pressuring them to talk;
- » comforting people and helping them to feel calm;
- » helping people connect to information, services and social supports;
- » protecting people from further harm.

IT IS ALSO IMPORTANT TO UNDERSTAND WHAT PFA IS NOT:

- » It is not something that only professionals can do.
- » It is not professional counselling.
- » It is not "psychological debriefing" in that PFA does not necessarily involve a detailed discussion of the event that caused the distress.
- » It is not asking someone to analyse what happened to them or to put time and events in order.
- » Although PFA involves being available to listen to people's stories, it is not about pressuring people to tell you their feelings and reactions to an event.

¹ WHO (2010) and Sphere (2011) describe psychological debriefing as promoting ventilation by asking a person to briefly but systematically recount their perceptions, thoughts and emotional reactions during a recent stressful event. This intervention is not recommended. This is distinct from routine operational debriefing of aid workers used by some organizations at the end of a mission or work task.

PFA is an alternative to "psychological debriefing" which has been found to be ineffective. In contrast, PFA involves factors that seem to be most helpful to people's long-term recovery (according to various studies and the consensus of many crisis helpers²). These include:

- » feeling safe, connected to others, calm and hopeful;
- » having access to social, physical and emotional support; and
- » feeling able to help themselves, as individuals and communities.

1.3 PFA: WHO, WHEN AND WHERE?



WHO IS PFA FOR?

PFA is for distressed people who have been recently exposed to a serious crisis event. You can provide help to both children and adults. However, not everyone who experiences a crisis event will need or want PFA. Do not force help on people who do not want it, but make yourself easily available to those who may want support.

² See Hobfoll, et al. (2007) and Bisson & Lewis (2009) in References and Resources

There may be situations when someone needs much more advanced support than PFA alone. Know your limits and get help from others, such as medical personnel (if available), your colleagues or other people in the area, local authorities, or community and religious leaders. In the following box we have listed people who need more immediate advanced support. People in these situations need medical or other help as a priority to save life.

PEOPLE WHO NEED MORE IMMEDIATE ADVANCED SUPPORT:

- » people with serious, life-threatening injuries who need emergency medical care
- » people who are so upset that they cannot care for themselves or their children
- » people who may hurt themselves
- » people who may hurt others

WHEN IS PFA PROVIDED?

Although people may need access to help and support for a long time after an event, PFA is aimed at helping people who have been very recently affected by a crisis event. You can provide PFA when you first have contact with very distressed people. This is usually during or immediately after an event. However, it may sometimes be days or weeks after, depending on how long the event lasted and how severe it was.




WHERE IS PFA PROVIDED?

You can offer PFA wherever it is safe enough for you to do so. This is often in community settings, such as at the scene of an accident, or places where distressed people are served, such as health centres, shelters or camps, schools and distribution sites for food or other types of help. Ideally, try to provide PFA where you can have some privacy to talk with the person when appropriate. For people who have been exposed to certain types of crisis events, such as sexual violence, privacy is essential for confidentiality and to respect the person's dignity.



CHAPTER 2 HOW TO HELP RESPONSIBLY



HELPING RESPONSIBLY INVOLVES FOUR MAIN POINTS:

- 2.1 RESPECT SAFETY, DIGNITY AND RIGHTS.
- 2.2 ADAPT WHAT YOU DO TO TAKE ACCOUNT OF THE PERSON'S CULTURE.
- 2.3 BE AWARE OF OTHER EMERGENCY RESPONSE MEASURES.
- 2.4 LOOK AFTER YOURSELF.

2.1 RESPECT SAFETY, DIGNITY AND RIGHTS

When you take on the responsibility to help in situations where people have been affected by a distressing event, it is important to act in ways that respect the safety, dignity and rights of the people you are helping³. The following principles apply to any person or agency involved in humanitarian response, including those who provide PFA:

RESPECT PEOPLE'S...

Safety

- Avoid putting people at further risk of harm as a result of your actions.
- » Make sure, to the best of your ability, that the adults and children you help are safe and protect them from physical or psychological harm.

Dignity

Treat people with respect and according to their cultural and social norms.

Rights

- » Make sure people can access help fairly and without discrimination.
- » Help people to claim their rights and access available support.
- » Act only in the best interest of any person you encounter.

Keep these principles in mind in all of your actions and with all people you encounter, whatever their age, gender or ethnic background. Consider what these principles mean in terms of your cultural context. Know and follow your agency codes of conduct at all times if you work or volunteer for an agency that has these codes.

We offer the following Ethical Do's and Don'ts as guidance to avoid causing further harm to the person, to provide the best care possible, and to act only in their best interest.

³ For more information, see the Sphere Protection Chapter, Sphere Project (2011)

Do's

- » Be honest and trustworthy.
- » Respect people's right to make their own decisions.
- » Be aware of and set aside your own biases and prejudices.
- » Make it clear to people that even if they refuse help now, they can still access help in the future.
- » Respect privacy and keep the person's story confidential, if this is appropriate.
- » Behave appropriately by considering the person's culture, age and gender.

DONTSX

- » Don't exploit your relationship as a helper.
- » Don't ask the person for any money or favour for helping them.
- » Don't make false promises or give false information.
- » Don't exaggerate your skills.
- » Don't force help on people, and don't be intrusive or pushy.
- » Don't pressure people to tell you their story.
- » Don't share the person's story with others.
- » Don't judge the person for their actions or feelings.

2.2 ADAPT WHAT YOU DO TO TAKE ACCOUNT OF THE PERSON'S CULTURE

Whenever there is a crisis event, there are often people of various cultural backgrounds among the affected population, including minorities or others who may be marginalized. Culture determines how we relate to people, and what is all right and not all right to say and do. For example, in some cultures it is not customary for a person to share feelings with someone outside their family. Or it may only be appropriate for women to speak with other women, or perhaps certain ways of dressing or covering oneself are very important.

You may find yourself working with people of backgrounds different from your own. As a helper, it is important to be aware of your own cultural background and beliefs so you can set aside your own biases. Offer help in ways that are most appropriate and comfortable to the people you are supporting.


Each crisis situation is unique. Adapt this guide to the context, considering local social and cultural norms. See the following box for questions you can consider in providing PFA in different cultures.



CONSIDER THE FOLLOWING QUESTIONS AS YOU PREPARE TO OFFER PFA IN DIFFERENT CULTURES:

Dress Do I need to dress a certain way to be respectful? Will impacted people be in need of certain clothing items to keep their dignity and customs? Language What is the customary way of greeting people in this culture? What language do they speak? Gender, Should affected women only be approached by women helpers? Age and Who may I approach? (In other words, the head of the family Power or community?) **Touching** What are the usual customs around touching people? and Is it all right to hold someone's hand or touch their shoulder? **Behaviour** Are there special things to consider in terms of behaviour around the elderly, children, women or others? **Beliefs** and Who are the different ethnic and religious groups among the Religion affected people? What beliefs or practices are important to the people affected? How might they understand or explain what has happened?

2.3 BE AWARE OF OTHER EMERGENCY RESPONSE MEASURES



PFA is part of a broader response to large humanitarian emergencies (IASC, 2007). When hundreds or thousands of people are affected, different types of emergency response measures take place, such as search-and-rescue operations, emergency health care, shelter, food distribution, and family tracing and child protection activities. Often it is challenging for aid workers and volunteers to know exactly what services are available where. This is true during mass disasters and in places which do not already have a functioning infrastructure for health and other services.

Try to be aware of what services and supports may be available so you can share information with people you are helping and tell them how to access practical help.

WHENEVER POSSIBLE IN RESPONDING TO A CRISIS SITUATION:

- » follow the direction of relevant authorities managing the crisis;
- » learn what emergency responses are being organized and what resources are available to help people, if any;
- » don't get in the way of search-and-rescue or emergency medical personnel; and
- » know your role and the limits of your role.


It is not necessary to have a "psychosocial" background in order to offer PFA. However, if you want to help in crisis settings, we recommend that you work through an organization or community group. If you act on your own, you may put yourself at risk, it may have a negative effect on coordination efforts, and you are unlikely to be able to link affected people with the resources and support they need.

2.4 LOOK AFTER YOURSELF

Helping responsibly also means taking care of your own health and wellbeing. As a helper, you may be affected by what you experience in a crisis situation, or you or your family may be directly affected by the event. It is important to pay extra attention to your own wellbeing and be sure that you are physically and emotionally able to help others. Take care of yourself so that you can best care for others. If working in a team, be aware of the wellbeing of your fellow helpers as well. (See Chapter 4 for more on caring for caregivers.)



³ For more information, see the Sphere Protection Chapter, Sphere Project (2011).



CHAPTER 3 PROVIDING PFA



IN THIS CHAPTER, WE WILL DISCUSS:

- 3.1 GOOD COMMUNICATION WITH PEOPLE IN DISTRESS.
- 3.2 PREPARING TO HELP.
- 3.3 THE PFA ACTION PRINCIPLES OF LOOK, LISTEN AND LINK.
- 3.4 ENDING YOUR HELP.
- 3.5 PEOPLE WHO ARE LIKELY TO NEED SPECIAL ATTENTION IN A CRISIS SITUATION.



3.1 GOOD COMMUNICATION

The way you communicate with someone in distress is very important. People who have been through a crisis event may be very upset, anxious or confused. Some people may blame themselves for things that happened during the crisis. **Being calm and showing understanding** can help people in distress feel more safe and secure, understood, respected and cared for appropriately.

Someone who has been through a distressing event may want to tell you their story. Listening to someone's story can be a great support. However, it is important **not to pressure** anyone to tell you what they have been through. Some people may not want to speak about what has happened or their circumstances. However, they may value it if you stay with them quietly, let them know you are there if they want to talk, or offer practical support like a meal or a glass of water. Don't talk too much; allow for silence. Keeping silent for a while may give the person space and encourage them to share with you if they wish.

To communicate well, be aware of both your words and body language, such as facial expressions, eye contact, gestures, and the way you sit or stand in relation to the other person. Each culture has its own particular ways of behaving that are appropriate and respectful. Speak and behave in ways that take into account the person's culture, age, gender, customs and religion.

Below are suggestions for things to say and do, and what **not** to say and do. Most importantly, be yourself, be genuine and be sincere in offering your help and care.

THINGS TO SAY AND DO

- » Try to find a quiet place to talk, and minimize outside distractions.
- » Respect privacy and keep the person's story confidential, if this is appropriate.
- Stay near the person but keep an appropriate distance depending on their age, gender and culture.
- Let them know you are listening; for example, nod your head or say "hmmmm..."
- » Be patient and calm.
- Provide factual information, if you have it. Be honest about what you know and don't know. "I don't know, but I will try to find out about that for you."
- Give information in a way the person can understand – keep it simple.
- » Acknowledge how they are feeling and any losses or important events they tell you about, such as loss of their home or death of a loved one. "I'm so sorry. I can imagine this is very sad for you."
- Acknowledge the person's strengths and how they have helped themselves.
- » Allow for silence.

THINGS NOT TO X

- » Don't pressure someone to tell their story.
- » Don't interrupt or rush someone's story (for example, don't look at your watch or speak too rapidly).
- » Don't touch the person if you're not sure it is appropriate to do so.
- » Don't judge what they have or haven't done, or how they are feeling. Don't say: "You shouldn't feel that way," or "You should feel lucky you survived."
- » Don't make up things you don't know.
- » Don't use terms that are too technical.
- » Don't tell them someone else's story.
- » Don't talk about your own troubles.
- » Don't give false promises or false reassurances.
- » Don't think and act as if you must solve all the person's problems for them.
- » Don't take away the person's strength and sense of being able to care for themselves.
- » Don't talk about people in negative terms (for example, don't call them "crazy" or "mad").

Keep good communication in mind as you **look**, **listen** and **link** – the action principles of PFA covered in the following pages.

3.2 PREPARE – LEARN ABOUT THE SITUATION

PREPARE

- » Learn about the crisis event.
- » Learn about available services and supports.
 - » Learn about safety and security concerns.



Crisis situations can be chaotic and often need urgent action. However, wherever possible before entering a crisis site, try to get accurate information about the situation. Consider the following questions:

BEFORE ENTERING A CRISIS SITE, LEARN ABOUT THE FOLLOWING:

Important questions

The crisis event

- » What happened?
- » When and where did it take place?
- » How many people are likely to be affected and who are they?

Available services and supports

- » Who is providing for basic needs like emergency medical care, food, water, shelter or tracing family members?
- » Where and how can people access those services?
- » Who else is helping? Are community members involved in responding?

Safety and security concerns

- » Is the crisis event over or continuing, such as an aftershock from an earthquake or continuing conflict?
- » What dangers may be in the environment, such as rebels, landmines or damaged infrastructure?
- » Are there areas to avoid entering because they are not secure (for example, obvious physical dangers) or because you are not allowed to be there?

These important preparation questions can help you to understand the situation you are entering, to offer PFA more effectively and to be more aware of your safety.



3.3 ACTION PRINCIPLES OF PFA – LOOK, LISTEN AND LINK

The three basic action principles of PFA are look, listen and link. These action principles will help guide how you view and safely enter a crisis situation, approach affected people and understand their needs, and link them with practical support and information (see the table below).

LOOK

- Check for safety.
- Check for people with obvious urgent basic needs.
- Check for people with serious distress reactions.



LISTEN

- Approach people who may need support.
- Ask about people's needs and concerns.Listen to people, and help them to feel calm.



LINK

- » Help people address basic needs and access services.
- » Help people cope with problems.
- » Give information.
- » Connect people with loved ones and social support.



LOOK

- » Check for safety.
- » Check for people with obvious urgent basic needs.
 - > Check for people with serious distress reactions.



Crisis situations can change rapidly. What you find at the scene may be different from what you learned before entering the crisis situation. Therefore, it is important to take time – even

a few moments – to "look" around you before offering help. If you suddenly find yourself in a crisis situation without time to prepare, this may be just a quick scan. These moments will give you a chance to **be calm, be safe and think before you act.** See the following table for questions to consider and important messages as you "look" around you.

LOOK	QUESTIONS	IMPORTANT MESSAGE
Safety	 What dangers can you see in the environment, such as active conflict, damaged roads, unstable buildings, fire or flooding? Can you be there without likely harm to yourself or others? 	If you are not certain about the safety of the crisis site, then do not go. Try to get help for people in need. If possible, communicate with people in distress from a safe distance.
People with obvious urgent basic needs	 Does anyone appear to be critically injured and in need of emergency medical help? Does anyone seem to need rescuing, such as people trapped or in immediate danger? Does anyone have obvious urgent basic needs, such as protection from the weather, torn clothing? Which people may need help in terms of accessing basic services and special attention to be protected from discrimination and violence? Who else is available around me to help? 	Know your role and try to get help for people who need special assistance or who have obvious urgent basic needs. Refer critically injured people to medical personnel or others trained in physical first aid.
People with serious distress reactions	 Are there people who appear extremely upset, not able to move on their own, not responding to others, or in shock? Where and who are the most distressed people? 	Consider who may benefit from PFA and how you can best help.

People may react in various ways to a crisis. Some examples of distress responses to crisis are listed below:

- » physical symptoms (for example, shaking, headaches, feeling very tired, loss of appetite, aches and pains)
- » crying, sadness, depressed mood, grief
- » anxiety, fear
- » being "on guard" or "jumpy"
- worry that something really bad is going to happen
- » insomnia, nightmares
- » irritability, anger
- » guilt, shame (for example, for having survived, or for not helping or saving others)
- » confused, emotionally numb, or feeling unreal or in a daze
- » appearing withdrawn or very still (not moving)
- » not responding to others, not speaking at all
- » disorientation (for example, not knowing their own name, where they are from, or what happened)
- » not being able to care for themselves or their children (for example, not eating or drinking, not able to make simple decisions)













Some people may only be mildly distressed or not distressed at all.

Most people will recover well over time, especially if they can restore their basic needs and receive support such as help from those around them and/or PFA. However, people with either severe or long-lasting distress reactions may need more support than PFA alone, particularly if they cannot function in their daily life or if they are a danger to themselves or others. Make sure that severely distressed people are not left alone and try to keep them safe until the reaction passes or until you can find help from health personnel, local leaders or other community members in the area.

Also, look for people among the affected population who are likely to need special attention for their care and safety:

PEOPLE WHO ARE LIKELY TO NEED SPECIAL ATTENTION IN A CRISIS (SEE SECTION 3.5):

- » Children including adolescents especially those separated from their caregivers, may need protection from abuse and exploitation. They will also likely need care from those around them and help to meet their basic needs.
- » People with health conditions or physical and mental disabilities may need special help to get to a safe place, to be protected from abuse and to access medical care and other services. This may include frail elderly people, pregnant women, people with severe mental disorders, or people with visual or hearing difficulties.

People at risk of discrimination or violence, such as women or people of certain ethnic groups, may need special protection to be safe in the crisis setting and support to access available help.



LISTEN

- Approach people who may need support.
- TEN » Ask about people's needs and concerns.
 - » Listen to people, and help them to feel calm.



Listening properly to people you are helping is essential to understand their situation and needs, to help them to feel calm, and to be able to offer appropriate help. Learn to listen with your:

- » Eyes » giving the person your undivided attention
- » Ears » truly hearing their concerns
- » Heart » with caring and showing respect

1. APPROACH PEOPLE WHO MAY NEED SUPPORT:

- » Approach people respectfully and according to their culture.
- » Introduce yourself by name and organization.
- » Ask if you can provide help.
- » If possible, find a safe and quiet place to talk.
- » Help the person feel comfortable; for example, offer water if you can.
- » Try to keep the person safe.
 - » Remove the person from immediate danger, if it is safe to do so.
 - Try to protect the person from exposure to the media for their privacy and dignity.
 - If the person is very distressed, try to make sure they are not alone.



2. ASK ABOUT PEOPLE'S NEEDS AND CONCERNS:

- » Although some needs may be obvious, such as a blanket or covering for someone whose clothing is torn, always ask what people need and what their concerns are.
- Find out what is most important to them at this moment, and help them work out what their priorities are.



3. LISTEN TO PEOPLE AND HELP THEM TO FEEL CALM:

- » Stay close to the person.
- » Do not pressure the person to talk.
- » Listen in case they want to talk about what happened.
- » If they are very distressed, help them to feel calm and try to make sure they are not alone.



HELP PEOPLE TO FEEL CALM

Some people who experience a crisis situation may be very anxious or upset. They may feel confused or overwhelmed, and may have some physical reactions such as shaking or trembling, difficulty breathing or feeling their heart pounding. The following are some techniques to help very distressed people to feel calm in their mind and body:

- » Keep your tone of voice calm and soft.
- » If culturally appropriate, try to maintain some eye contact with the person as you talk with them.
- » Remind the person that you are there to help them. Remind them that they are safe, if it is true.
- » If someone feels unreal or disconnected from their surroundings, it may help them to make contact with their current environment and themselves. You can do this by asking them to:
 - » Place and feel their feet on the floor.
 - » Tap their fingers or hands on their lap.
 - » Notice some non-distressing things in their environment, such as things they can see, hear or feel. Have them tell you what they see and hear.
 - » Encourage the person to focus on their breathing, and to breathe slowly.



LINK

- » Help people address basic needs and access services.
- » Help people cope with problems.
- » Give information.
- » Connect people with loved ones and social support.



Although each crisis situation is unique, people who are affected often need the things listed in the following box.

FREQUENT NEEDS:

- » Basic needs, such as shelter, food, and water and sanitation.
- » Health services for injuries or help with chronic (long-term) medical conditions.
- » Understandable and correct information about the event, loved ones and available services.
- » Being able to contact loved ones, friends and other social supports.
- » Access to specific support related to one's culture or religion.
- » Being consulted and involved in important decisions.

People may feel vulnerable, isolated or powerless after a distressing event. In some situations, their daily life is disrupted. They may be unable to access their usual supports, or they may find themselves suddenly living in stressful conditions. Linking people with practical support is a major part of PFA. Remember that PFA is often a one-time intervention and you may only be there to help for a short time. Affected people will need to use their own coping skills to recover in the long term.

Help people to help themselves and to regain control of their situation.



1. HELP PEOPLE ADDRESS BASIC NEEDS AND ACCESS SERVICES

In helping people to address basic needs, consider the following:

- » Immediately after a crisis event, try to help the person in distress to meet the basic needs they request, such as food, water, shelter and sanitation.
- » Learn what specific needs people have such as health care, clothing or items for feeding small children (cups and bottles) – and try to link them to the help available.
- » Make sure vulnerable or marginalized people are not overlooked (see Section 3.5).
- » Follow up with people if you promise to do so.

2. HELP PEOPLE COPE WITH PROBLEMS



A person in distress can feel overwhelmed with worries and fears. Help them to consider their most urgent needs, and how to prioritize and address them. For example, you can ask them to think about what they need to address now, and what can wait for later. Being able to manage a few issues will give the person a greater sense of control in the situation and strengthen their own ability to cope. Remember to:

- » help people identify supports in their life, such as friends or family, who can help them in the current situation;
- » give practical suggestions for people to meet their own needs (for example, explain how the person can register to receive food aid or material assistance);
- » ask the person to consider how they coped with difficult situations in the past, and affirm their ability to cope with the current situation;
- » ask the person what helps them to feel better. Encourage them to use positive coping strategies and avoid negative coping strategies (see the following table).

COPING

Everyone has natural ways of coping. Encourage people to use their own positive coping strategies, while avoiding negative strategies. This will help them feel stronger and regain a sense of control. You will need to adapt the following suggestions to take account of the person's culture and what is possible in the particular crisis situation.

Encourage positive coping strategies

- » Get enough rest.
- » Eat as regularly as possible and drink water.
- » Talk and spend time with family and friends.
- » Discuss problems with someone you trust.
- » Do activities that help you relax (walk, sing, pray, play with children).
- » Do physical exercise.
- » Find safe ways to help others in the crisis and get involved in community activities.

Discourage negative coping strategies

- Don't take drugs, smoke or drink alcohol.
- » Don't sleep all day.
- » Don't work all the time without any rest or relaxation.
- » Don't isolate yourself from friends and loved ones.
- » Don't neglect basic personal hygiene.
- » Don't be violent.



3. GIVE INFORMATION

People affected by a crisis event will want accurate information about:

- » the event
- » loved ones or others who are impacted
- » their safety
- » their rights
- » how to access the services and things they need



Getting accurate information after a crisis event may be difficult. The situation may change as information about the crisis event becomes known and relief measures are put in place. Rumours may be common. You may not have all the answers in any given moment, but wherever possible:

- » find out where to get correct information, and when and where to get updates;
- » try to get as much information as you can before you approach people to offer support;
- » try to keep updated about the state of the crisis, safety issues, available services, and the whereabouts and condition of missing or injured people;
- » make sure people are told what is happening and about any plans;
- » if services are available (health services, family tracing, shelter, food distribution), make sure people know about them and can access them;
- » provide people contact details for services, or refer them directly;
- » make sure vulnerable people also know about existing services (see Section 3.5).

In giving information to affected people:

- » explain the source of the information you are providing and how reliable it is;
- » only say what you know **do not** make up information or give false reassurances;
- » keep messages simple and accurate, and repeat the message to be sure people hear and understand the information;
- » it may be useful to give information to groups of affected people, so that everyone hears the same message;
- » let people know if you will keep them updated on new developments, including where and when.

When giving information, be aware that the helper can become a target of the frustration and anger people may feel when their expectations of help have not been met by you or others. In these situations, try to remain calm and be understanding.

4. CONNECT WITH LOVED ONES AND SOCIAL SUPPORT

It has been shown that people who feel they had good social support after a crisis cope better than those who feel they were not well supported. Because of this, linking people with loved ones and social support is an important part of PFA.

- » Help keep families together, and keep children with their parents and loved ones.
- » Help people to contact friends and relatives so they can get support; for example, provide a way for them to call loved ones.
- If a person lets you know that prayer, religious practice or support from religious leaders might be helpful for them, try to connect them with their spiritual community. See the following box for suggestions about crisis situations and spirituality.
- » Help bring affected people together to help each other. For example, ask people to help care for the elderly, or link individuals without family to other community members.



CRISIS AND SPIRITUALITY

In crisis situations, a person's spiritual or religious beliefs may be very important in helping them through pain and suffering, providing meaning, and giving a sense of hope. Being able to pray and practise rituals can be a great comfort. However, the experience of crisis – particularly in the face of terrible losses – can also cause people to question their beliefs. People's faith may be challenged, made stronger or changed by this experience. Here are some suggestions about the spiritual aspects of providing care and comfort after a distressing event:

- Be aware of and respect the person's religious background.
- Ask the person what generally helps them to feel better. Encourage them to do things that help them to cope, including spiritual routines if they mention these.
- Listen respectfully, and without judgment, to spiritual beliefs or questions the person may have.
- Don't impose your beliefs, or spiritual or religious interpretations of the crisis, on the person.
- Don't agree with or reject a spiritual belief or interpretation of the crisis, even if the person asks you to do so.

ENDING YOUR HELP What happens next? When and how you

stop providing help will depend on the context of the crisis, your role and situation, and the needs of the people you are helping. Use your best iudgment of the situation. the person's needs and your own needs.

If appropriate, explain to the person that you are leaving, and if



someone else will be helping them from that point on, try and introduce them to that person. If you have linked the person with other services, let them know what to expect and be sure they have the details to follow up. No matter what your experience has been with the person, you can say goodbye in a positive way by wishing them well.



PEOPLE WHO MAY BE VULNERABLE AND NEED SPECIAL HELP IN A CRISIS INCLUDE:

- 1. Children, including adolescents.
- 2. People with health conditions or disabilities.
- 3. People at risk of discrimination or violence.

Remember that all people have resources to cope, including those who are vulnerable. Help vulnerable people to use their own coping resources and strategies.

1. CHILDREN, INCLUDING ADOLESCENTS

Many children – including adolescents – are particularly vulnerable in a crisis situation. Crisis events often disrupt their familiar world, including the people, places and routines that make them feel secure. Children who are affected by a crisis may be at risk of sexual violence, abuse and exploitation, which tends to be more common in the chaos of large crisis situations. Young children are often particularly vulnerable since they cannot meet their basic needs or protect themselves, and their caregivers may be overwhelmed. Older children may be trafficked, sexually exploited or recruited into armed forces. Girls and boys often face somewhat different risks. Usually girls face the greatest risk of sexual violence and exploitation, and those who have been abused may be stigmatized and isolated.

How children react to the hardships of a crisis (for example, witnessing destruction, injury or death, being exposed to the elements, lack of food and water) depends on their

age and developmental stage. It also depends on the ways their caregivers and other adults interact with them. For example, young children may not fully understand what is happening around them, and are especially in need of support from caregivers.

In general, children cope better when they have a stable, calm adult around them.



Children and young people may experience similar distress reactions as adults do (see Section 3.3). They may also have some of the following specific distress reactions⁴:

- Young children may return to earlier behaviours (for example, bedwetting or thumb-sucking), they may cling to caregivers, and reduce their play or use repetitive play related to the distressing event.
- School-age children may believe they caused bad things to happen, develop new fears, may be less affectionate, feel alone and be preoccupied with protecting or rescuing people in the crisis.
- Adolescents may feel "nothing", feel different from or isolated from their friends, or they may display risk-taking behaviour and negative attitudes.





Family and other caregivers are important sources of protection and emotional support for children. Those separated from caregivers may find themselves in unfamiliar places and around unfamiliar people during a crisis event. They may be very fearful and may not be able to properly judge the risks and danger around them. An important first step is to reunite separated children – including adolescents – with their families or caregivers. Do not try to do this on your own. If you make mistakes, it will make the child's situation worse. Instead, try to link immediately with a trustworthy child protection agency that can begin the process of registering the child and ensuring they are cared for.

When children are with their caregivers, try to support the caregivers in taking care of their own children. The following box gives suggestions for how they can support children of different ages and developmental stages.

THINGS CAREGIVERS CAN DO TO HELP CHILDREN

Infants

- » Keep them warm and safe.
- » Keep them away from loud noises and chaos.
- » Give cuddles and hugs.
- » Keep a regular feeding and sleeping schedule, if possible.
- Speak in a calm and soft voice.

Young children

- Sive them extra time and attention.
- » Remind them often that they are safe.
- Explain to them that they are not to blame for bad things that happened.
- » Avoid separating young children from caregivers, brothers and sisters, and loved ones.
- » Keep to regular routines and schedules as much as possible.
- » Give simple answers about what happened without scary details.
- » Allow them to stay close to you if they are fearful or clingy.
- » Be patient with children who start demonstrating behaviours they did when they were younger, such as sucking their thumb or wetting the bed.
- » Provide a chance to play and relax, if possible.



THINGS CAREGIVERS CAN DO TO HELP CHILDREN (continued)

Older children and adolescents

- Give them your time and attention.
- » Help them to keep regular routines.
- » Provide facts about what happened and explain what is going on now.
- » Allow them to be sad. Don't expect them to be tough.
- » Listen to their thoughts and fears without being judgmental.
- » Set clear rules and expectations.
- » Ask them about the dangers they face, support them and discuss how they can best avoid being harmed.
- » Encourage and allow opportunities for them to be helpful.



If the caregiver is injured, extremely upset or otherwise cannot care for their children, you can arrange to get help for the caregiver and care for the children. Involve a trustworthy child protection agency or network, whenever possible. Keep children and their caregivers together, and try not to let them get separated. For example, if the caregiver is being transported somewhere for medical care, try to keep the children with them or take down the details of where the caregiver is being taken so they can be reunited.

Also keep in mind that children may gather around a crisis setting and may witness horrific events, even if they or their caregivers are not directly affected by the event. In the chaos of a crisis, adults are often busy and may not be watching closely what children in the area are doing or what they see or hear. Try to shield them from upsetting scenes or stories.

THINGS TO SAY AND DO FOR CHILDREN

Keep together with loved ones

- Keep them together with their caregivers and family whenever possible. Try not to let them get separated.
- When unaccompanied, link them with a trustworthy child protection network or agency. Don't leave the child unattended.
- » If no child protection agency is available, take steps yourself to find their caregivers or to contact other family who can care for them.

Keep safe

- » Protect them from being exposed to any gruesome scenes, like injured people or terrible destruction.
- » Protect them from hearing upsetting stories about the event.
- » Protect them from the media or from people who want to interview them who are not part of the emergency response.

Listen, talk and play

- » Be calm, talk softly and be kind.
- » Listen to children's views on their situation.
- » Try to talk with them on their eye level, and use words and explanations they can understand.
- » Introduce yourself by name and let them know you are there to help.
- Find out their name, where they are from, and any information you can in order to help find their caregivers and other family members.
- » When they are with their caregivers, support the caregivers in taking care of their own children.
- » If passing time with children, try to involve them in play activities or simple conversation about their interests, according to their age.

Remember that children also have their own resources for coping. Learn what these are and support positive coping strategies, while helping them to avoid negative coping strategies. Older children and adolescents can often help in crisis situations. Finding safe ways for them to contribute in the situation may help them to feel more in control.

2. PEOPLE WITH HEALTH CONDITIONS OR PHYSICAL OR MENTAL DISABILITIES



People with chronic (long-term) health conditions, with physical or mental disabilities (including severe mental disorder), or who are elderly may need special help. This may include help to get to a safe place, to connect with basic support and health care, or to take care of themselves. The experience of a crisis event can make different types of health conditions worse, such as high blood pressure, heart conditions, asthma, anxiety and other health and mental disorders. Pregnant and nursing women may experience severe stress from the crisis that can affect their pregnancy, or their own and their infant's health. People who cannot move on their own, or who have problems seeing or hearing, may have difficulty finding loved ones or accessing the services available.

Here are some things you can do to help people with health conditions or disabilities:

- » Help them to get to a safe place.
- » Help them to meet their basic needs, such as being able to eat, drink, get clean water, care for themselves, or to build shelter from materials handed out by agencies.
- » Ask people if they have any health conditions, or if they regularly take medication for a health problem. Try to help people get their medication or access medical services, when available.
- » Stay with the person or try to make sure they have someone to help them if you need to leave. Consider linking the person with a protection agency or other relevant support, to help them in the longer term.
- » Give them information on how to access any services available.

3. PEOPLE AT RISK OF DISCRIMINATION OR VIOLENCE


People at risk of discrimination or violence may include women, people from certain ethnic or religious groups, and people with mental disabilities. They are vulnerable because they may be:

- » left out when basic services are being provided;
- » left out of decisions about aid, services or where to go; and
- » targeted for violence, including sexual violence.

People at risk of discrimination or violence may need special protection to be safe in a crisis situation, and may need extra help to address their basic needs and access available services. Be aware of these people and assist them by:

- » helping them to find safe places to stay;
- » helping them to connect with their loved ones and other trusted people; and
- » providing them with information on available services and helping them to link directly with those services when necessary.





CHAPTER 4 CARING FOR YOURSELF & YOUR COLLEAGUES



IN THIS CHAPTER. WE WILL DISCUSS:

- 4.1 GETTING READY TO HELP.
- 4.2 MANAGING STRESS: HEALTHY WORK AND LIFE HABITS.
- 4.3 REST AND REFLECTION.

You or your family may be directly affected by the crisis situation. Even if you are not directly involved, you may be affected by what you see or hear while helping. As a helper, it is important to pay extra attention to your own wellbeing. Take care of yourself, so you can best take care of others!

4.1 GETTING READY TO HELP

Consider how you can best get ready to be a helper in crisis settings. Whenever possible:

- » Learn about crisis situations, and roles and responsibilities of different kinds of helpers.
- » Consider your own health, and personal or family issues that may cause severe stress as you take on a helping role for others.
- » Make an honest decision about whether you are ready to help in this particular crisis situation and at this particular time.



4.2 MANAGING STRESS: HEALTHY WORK AND LIFE HABITS



A main source of stress for helpers is day-to-day job stress, particularly during a crisis. Long working hours, overwhelming responsibilities, lack of a clear job description, poor communication or management, and working in areas which are not secure are examples of job-related stress that can affect helpers.

As a helper, you may feel responsible for people's safety and care. You may witness or even directly experience terrible things, such as destruction, injury, death or violence. You may also hear stories of other people's pain and suffering. All of these experiences can affect you and your fellow helpers.

Consider how you can best manage your own stress, to support and be supported by your fellow helpers. The following suggestions may be helpful in managing your stress.

- Think about what has helped you cope in the past and what you can do to stay strong.
- » Try to take time to eat, rest and relax, even for short periods.
- » Try to keep reasonable working hours so you do not become too exhausted. Consider, for example, dividing the workload among helpers, working in shifts during the acute phase of the crisis and taking regular rest periods.
- » People may have many problems after a crisis event. You may feel inadequate or frustrated when you cannot help people with all of their problems. Remember that you are not responsible for solving all of people's problems. Do what you can to help people help themselves.
- » Minimize your intake of alcohol, caffeine or nicotine and avoid nonprescription drugs.
- » Check in with fellow helpers to see how they are doing, and have them check in with you. Find ways to support each other.
- » Talk with friends, loved ones or other people you trust for support.


4.3 REST AND REFLECTION

Taking time for rest and reflection is an important part of ending your helping role. The crisis situation and needs of people you have met may have been very challenging, and it can be difficult to bear their pain and suffering. After helping in a crisis situation, take time to reflect on the experience for yourself and to rest. The following suggestions may be helpful to your own recovery.

- Talk about your experience of helping in the crisis situation with a supervisor, colleague or someone else you trust.
- » Acknowledge what you were able to do to help others, even in small ways.
- » Learn to reflect on and accept what you did well, what did not go very well, and the limits of what you could do in the circumstances.
- » Take some time, if possible, to rest and relax before beginning your work and life duties again.

If you find yourself with upsetting thoughts or memories about the event, feel very nervous or extremely sad, have trouble sleeping, or drink a lot of alcohol or take drugs, it is important to get support from someone you trust. Speak to a health care professional or, if available, a mental health specialist if these difficulties continue for more than one month.





CHAPTER 5 PRACTISE WHAT YOU HAVE LEARNED

THE FOLLOWING CASE SCENARIOS ARE EXAMPLES OF CRISIS EVENTS YOU MAY DEAL WITH IN YOUR ROLE AS A HELPER. AS YOU READ THESE SCENARIOS, IMAGINE:

- What would you need most urgently if something like this happened to you?
- 2 What would you find most helpful?

Keep in mind the PFA action principles of look, listen and link as you imagine how you would respond to people in each scenario. We have included some important questions to help you think through what to consider and ways to respond.

5.1 CASE SCENARIO 1: NATURAL DISASTER



You hear that a large earthquake has suddenly hit the centre of the city in the middle of the working day. Many people have been affected and buildings have fallen. You and your colleagues felt the shaking, but are okay. The extent of the damage is unclear. The agency you work for has asked you and your colleagues to help survivors, and to support any severely affected people you encounter.

As you prepare to help, ask yourself the following questions:

- » Am I ready to help? What personal concerns might be important?
- » What information do I have about the crisis situation?
- » Will I travel alone or together with colleagues? Why or why not?

THINGS TO CONSIDER:

- When going to help in a crisis situation particularly immediately after a mass disaster consider the advantages of working in a team or in pairs. Working in teams will help you to have support and back-up in difficult situations and is important for your safety. You can also be more effective in a team. For example, one person can stay with someone who is distressed while the other person can focus on finding special help such as medical care, if needed. If possible, try to have a "buddy system" where you and a fellow helper can check in with each other for support and help.
- » Some agencies may be able to give you support, such as supplies, transportation, communication equipment, updated information about the situation or security issues, and coordination with other team members or services.

As you move about the city, what should you look for?

- » Is it safe enough to be at the crisis site?
- » What services and supports are available?
- » Are there people with obvious urgent basic needs?
- » Are there people with obvious serious emotional reactions?
- » Who may likely be in need of special help?
- » Where can I provide PFA?

As you approach people, how can you best listen to their concerns and give comfort?

- » What basic needs may affected people have?
- » How will I identify and introduce myself to offer support?
- » What does it mean in this situation to help keep affected people safe from harm?
- » How will I ask people about their needs and concerns?
- » How can I best support and comfort affected people?

SAMPLE CONVERSATION WITH A DISTRESSED ADULT

In this conversation, you have come to a woman standing outside the rubble of a fallen building. She is crying and shaking, although she does not appear to be physically injured.

You: Hello, my name is __. I'm working with the agency __. May I talk with you?

Woman: It's terrible! I was going into the building when it started shaking! I don't understand what's happening!

You: Yes, it was an earthquake and I can imagine it was terrible for you. What is your name?

Woman: I'm Jasmina - Jasmina Salem. I'm very scared! *[shaking, crying]* I wonder if I should go in there and try to find my colleagues? I don't know if they're all right!

You: Ms. Salem, it's not safe at all to go in the building now, you may get hurt. If you like, we can talk just over there where the area is safer and I can sit with you for a while. Would you like that?

Woman: Yes, please. [You move to a quieter place a short distance away from the scene of the fallen building where rescue and medical people are working.]

You: Can I get you some water? [If available, offer practical comfort like water or a blanket.]

Woman: I just want to sit here a moment.

[You sit quietly near the woman in silence for two to three minutes, until she begins to speak again.]

Woman: I feel terrible! I should have stayed in the building to help people!

You: I can understand that.

Woman: I ran outside. But I feel so badly for the other people!

You: It's difficult to know what to do in a situation like this. But it sounds as though you acted on good instincts when you ran from the building, or you might have been injured.

Woman: I saw them take a body out of the rubble. I think it was my friend! [crying]

You: I'm so sorry. There is a rescue team working, and we will find out later how the people are who were in the building.

[The conversation continues for another 10 minutes with you listening to the woman's story and asking for her needs and concerns. The conversation wraps up as follows:]

Woman: I need to find out if my family is all right, but I lost my phone when the shaking started, and I don't know how to get home.

You: I can help you call your family, and then we can figure out together how you can get to them.

Woman: Thank you. That would help a lot.

In this sample conversation, notice that you:

- » introduced yourself by name and told the person the agency you work for;
- » asked the person if they would like to talk;
- » addressed the person by their name, respectfully using the last name;
- » protected the distressed person from further harm by moving to a safer place;
- » offered the distressed person some comfort (for example, some water);
- » listened and stayed near the person, without forcing them to talk;
- » reflected back to the person ways they had acted appropriately;
- » took the time to listen;
- » identified the person's needs and concerns;
- » acknowledged the person's worry over the possible loss of colleagues;
- » offered to help connect the person with their family members.

What can you do to link people with information and practical support?

- » What challenges might there be in this situation to finding out about available resources (food, shelter, water) or services for affected people?
- » What worries and concerns may be on people's minds? What practical suggestions could I give to help them address their problems?
- » What information will affected people want? Where will I find updated and reliable information about the crisis event?
- » What can I do to connect people with their loved ones or services? What challenges might there be?
- What may children and adolescents or people with health conditions need? How can I **help link** vulnerable people with loved ones and services?

5.2 CASE SCENARIO 2: VIOLENCE AND DISPLACEMENT



Refugees are being brought to a new location in trucks and told that they will be living in this new place. They were moved because of the war in their previous area. As they get off the trucks, some of them are crying, some appear very fearful, some seem disoriented, while others are sighing with relief. Most are afraid and doubtful of this new place, and have no idea where they will sleep, eat or receive health care. Some seem scared when they hear any loud noise, thinking they are hearing gunfire again. You are a volunteer with an agency that distributes food items and have been asked to help out at distribution sites.

As you prepare to help, consider what you would like to know about this situation:

- » Who are the people I will be helping? What is their cultural background?
- Are there any rules of conduct or customs I need to follow? For example, is it more appropriate for women helpers to speak with women refugees?
- How far have they travelled? What do I know about the conflict they have experienced?
- » What services are being provided in the place the refugees are being received?
- If I am working in a team, how will we organize ourselves to help in this situation? What tasks will each person take on? How will we coordinate with each other and with other groups of helpers who may be there?

As you encounter the group of refugees, what should you look for?

- » What will most of the refugees need? Will they be hungry, thirsty or tired? Is anyone injured or ill?
- » Are there families or people from the same village within the refugee group?
- » Are there any unaccompanied children or adolescents? Who else may need special help?
- » Individuals in the refugee group seem to be having different types of reactions to the crisis. What kinds of serious emotional responses do you see?

As you approach people among the refugee group, **how can you best listen** to their concerns and give comfort?

- » How will I introduce myself to offer support?
- » People who experienced or witnessed violence may be very frightened and feel unsafe. How can I support them and help them feel calm?
- » How can I find out the needs and concerns of people who may need special help, such as women?
- » How will I approach and help unaccompanied children and adolescents?

SAMPLE CONVERSATION WITH AN UNACCOMPANIED CHILD

At the edge of the refugee group, you notice a boy of about 10 years old standing alone and looking very frightened.

You [getting down on one knee at the eye level of the child]: Hi, my name is ___. I'm with ___agency and I'm here to help. What is your name?

Child [looking down and speaking softly]: Adam.

You: Hi Adam. You just had a long ride to get here. Are you thirsty? [Offer something to eat or drink or some other practical comfort like a blanket if you have it.] Where is your family?

Child: I don't know. [beginning to cry]

You: I can see you're scared, Adam. I will try to help you and connect you with people who will help to locate your family. Can you tell me your surname and where you are from?

Child: Yes, I'm Adam Duvall. I'm from __ village.

You: Thank you, Adam. When is the last time you saw your family?

Child: My older sister was there when the trucks came to bring us here. But now I can't find her.

You: How old is your sister? What is her name?

Child: Her name is Rose. She's 15.

You: I will try to help you find your sister. Where are your parents?

Child: We all ran from the village when we heard the gunfire. We got lost from my parents. *[crying]*

You: I'm sorry, Adam. That must have been scary for you, but you're safe now.

Child: I am scared!

You [in a warm, natural manner]: I understand. I would like to help you.

Child: What should I do?

You: I can stay with you for a while, and we can try to find your sister. Would you like that?

Child: Yes, thank you.

You: Is there anything else worrying you or anything that you need?

Child: No.

You: Adam, it is important that we talk with the people over there who can help find your sister or other family. I will go with you to talk to them. [It is essential to help the child to register with a reputable family tracing or child protection organization, if available.]

In this sample conversation, notice that you:

- » saw an unaccompanied child in the crowd of refugees;
- got down on one knee to speak with the child on his eye level;
- » spoke calmly and kindly to the child;
- » found out information about the child's family, including the name of his sister;
- » stayed with the child while identifying a trustworthy family tracing organization that could organize a safe place for the child to stay until his family is found.

What can you do to link people with information and practical support?

- What basic needs might people have? What services do I know are available? How can people access them?
- What accurate information do I have about the plans for caring for these refugees? When and where can people find more information about what is happening?
- » How can I help to protect vulnerable people, such as women or unaccompanied children, from further harm? How can I help link vulnerable people with loved ones and services?
- » What special needs might people have, including those who have been exposed to violence?
- » What can I do to connect people with their loved ones or services?

5.3 CASE SCENARIO 3: ACCIDENT



You are travelling on a busy village road in a safe part of the country when up ahead you see an accident. It appears a man who was crossing the road with his wife and young daughter was hit by a passing car. The man is lying on the ground, bleeding and not moving. His wife and daughter are near him. His wife is crying and shaking, while his daughter is standing motionless and silent. Some villagers are gathering on the road near the scene of the accident.

You need to react quickly in this situation, but take a moment to stay calm and consider the following **as you prepare to help:**

- » Are there any safety concerns for me or others?
- » How can Laddress the situation?
- » What needs to be done urgently, particularly for the man who is seriously injured?

What is important to look for?

- » Who needs assistance? What kind of assistance do they need?
- » What assistance can I provide myself and what special help is needed?
- » Who can I ask to help me? What help could the people who are gathering around the site provide? In what ways might they interfere or not be helpful?

As you make contact with the people involved in the accident, **how can you best listen** and provide comfort?

- » How will I identify and introduce myself to offer support?
- » How can I help to keep people safe from further harm? Are there special concerns for the daughter who has witnessed her father's injury and appears dazed and shocked? Can her mother care for and comfort her at this time?
- » Where can I provide PFA that is safe and relatively quiet?
- » How will I ask people about their needs and concerns?
- » How can I give affected people comfort and help them to feel calm?

SAMPLE CONVERSATION AND ACTIONS: MEDICAL EMERGENCY

As you make a quick scan of the accident, you look to make sure you can approach the scene of the accident safely. The road is a busy one and there is some traffic still passing by the affected people and the onlookers. You are also worried the father may be seriously injured.

You: Has anybody called for an ambulance?

Villagers: No.

You [to a nearby villager]: Could you please call for an ambulance right away?

Villager: Yes, I will!

You *[to other onlookers]*: We need to try to redirect the traffic. Can you please help with this?

[Some villagers go to flag down the passing cars and redirect traffic.]

[As you approach the affected people, you notice one of the villagers is about to move the injured man.]

You: Please don't move him! He may have an injury to his neck. An ambulance has been called.

[If you or someone nearby is trained to do so, give physical first aid to the injured man. Check or ask someone around you to help make sure the wife and daughter are not injured. Once the injured man is attended to appropriately, and you are sure the other affected people are not seriously injured, provide PFA.]

You *[to the wife]*: My name is ___. An ambulance has been called. Are you or your daughter injured?

Wife [sobbing and shaking]: No, I'm not hurt.

You [to the wife, calmly and warmly]: What is your name?

Wife [crying]: Hanna, you can call me Hanna...Oh, my husband! My husband!

You: Hanna, I understand that you are very frightened. An ambulance has been called to help your husband. I will stay with you for a while. Do you and your daughter have any other needs or concerns right now?

Wife: Is my daughter OK?

You: Your daughter does not seem to be injured. Can you tell me her name so I can talk to her?

Wife [reaching out to take her daughter's hand]: This is Sarah.

You [warmly and on the eye level of the child]: Hi Sarah. My name is ___. I'm here to help you and your mom.

[The conversation continues and you learn that the daughter is not talking. The mother says this is unusual for her daughter, but stays focused on her husband. The mother also says she wants to go with the father to the hospital to stay with him. The daughter is at risk of spending the evening alone at home.]

You: Hanna, it would be much better if your daughter stays with you or someone you trust. She seems to be very frightened by what happened and it is best for her not to be left alone right now. Is there someone you trust who could stay with her?

Wife: Yes, my sister could help. Sarah likes her very much.

You: Can I help you to call your sister?

Wife: Yes, please!

[You help the wife to contact her sister and it is arranged that the daughter will be with her aunt for the evening. You also advise the mother to bring the daughter to a health clinic if she stays silent over the coming days.]

You: When the ambulance arrives, I will find out where they will take your husband and let you know if you and your daughter can go with them.

[When the ambulance arrives, you find out how the family can be kept together when the injured man is taken to hospital.]

In this sample conversation and actions, notice that you:

- » first quickly scanned the crisis situation to be sure it was safe to enter and to see who was seriously injured;
- » made sure an ambulance was called immediately for the injured man, and prevented him from being moved and possibly injured further;
- » tried to work in a way that prevented further harm or danger to others (for example, being careful of the traffic in the road);
- » spoke respectfully and warmly to the wife and daughter;
- » addressed the child on her eye level;
- » helped the wife to make appropriate arrangements to look after her daughter;
- » took steps to help the family stay together when the injured man was taken to hospital.

What can you do to link people with information and practical support?

- » What basic needs may the non-injured, distressed people in this crisis situation have?
- What worries and concerns may be on the minds of the different people in this scenario?
- What information will they want?
- What can I do to connect people with their loved ones who may help to support them?

Psychological first aid: Pocket guide

WHAT IS PFA?

Psychological first aid (PFA) describes a humane, supportive response to a fellow human being who is suffering and who may need support.

Providing PFA responsibly means:

- 1. Respect safety, dignity and rights.
- 2. Adapt what you do to take account of the person's culture.
- 3. Be aware of other emergency response measures.
- 4. Look after yourself.



- » Learn about the crisis event.
- » Learn about available services and supports.
- » Learn about safety and security concerns.

PFA ACTION PRINCIPLES:

LOOK

- » Check for safety.
- » Check for people with obvious urgent basic needs.
- » Check for people with serious distress reactions.



LINK

- Approach people who may need support.
- » Ask about people's needs and concerns.
- » Listen to people, and help them to feel calm.



- » Help people address basic needs and access services.
- » Help people cope with problems.
- » Give information.
- » Connect people with loved ones and social support.







ETHICS:

Ethical do's and don'ts are offered as guidance to avoid causing further harm to the person, to provide the best care possible and to act only in their best interest. Offer help in ways that are most appropriate and comfortable to the people you are supporting. Consider what this ethical guidance means in terms of your cultural context.

Do'sV

- » Be honest and trustworthy.
- » Respect people's right to make their own decisions.
- » Be aware of and set aside your own biases and prejudices.
- » Make it clear to people that even if they refuse help now, they can still access help in the future.
- » Respect privacy and keep the person's story confidential, if this is appropriate.
- » Behave appropriately by considering the person's culture, age and gender.

DON'TSX

- » Don't exploit your relationship as a helper.
 - Don't ask the person for any money or favour for helping them.
- » Don't make false promises or give false information.
- » Don't exaggerate your skills.
- » Don't force help on people, and don't be intrusive or pushy.
- » Don't pressure people to tell you their story.
- » Don't share the person's story with others.
- » Don't judge the person for their actions or feelings.

PEOPLE WHO NEED MORE THAN PFA ALONE:

Some people will need much more than PFA alone. Know your limits and ask for help from others who can provide medical or other assistance to save life.

PEOPLE WHO NEED MORE ADVANCED SUPPORT IMMEDIATELY:

- » People with serious, life-threatening injuries who need emergency medical care.
- » People who are so upset that they cannot care for themselves or their children.
- » People who may hurt themselves.
- » People who may hurt others.

REFERENCES & RESOURCES

Bisson, JI & Lewis, C. (2009), Systematic Review of Psychological First Aid. Commissioned by the World Health Organization (available upon request).

Brymer, M, Jacobs, A, Layne, C, Pynoos, R, Ruzek, J, Steinberg, A, et al. (2006). Psychological First Aid: Field operations guide (2nd ed.). Los Angeles: National Child Traumatic Stress Network and National Center for PTSD. http://www.nctsn.org/content/psychological-first-aid and http://www.ptsd.va.gov/professional/manuals/psych-first-aid.asp

Freeman, C, Flitcroft, A, & Weeple, P. (2003) Psychological First Aid: A Replacement for Psychological Debriefing. Short-Term post Trauma Responses for Individuals and Groups. The Cullen-Rivers Centre for Traumatic Stress, Royal Edinburgh Hospital.

Hobfoll, S, Watson, P, Bell, C, Bryant, R, Brymer, M, Friedman, M, et al. (2007) Five essential elements of immediate and mid-term mass trauma intervention: Empirical evidence. Psychiatry 70 (4): 283-315.

Inter-Agency Standing Committee (IASC) (2007). IASC Guidelines on Mental Health and Psychosocial Support in Emergency Settings. Geneva: IASC. http://www.who.int/mental_health_psychosocial_june_2007.pdf

International Federation of the Red Cross (2009) Module 5: Psychological First Aid and Supportive Communication. In: Community-Based Psychosocial Support, A Training Kit (Participant's Book and Trainers Book). Denmark: International Federation Reference Centre for Psychosocial Support. Available at: www.ifrc.org/psychosocial

Pynoos, R, Steinberg, A, Layne, C, Briggs, E, Ostrowski, S and Fairbank, J. (2009). DSM-V PTSD Diagnostic Criteria for Children and Adolescents: A developmental perspective and recommendations. Journal of Traumatic Stress 22 (5): 391-8.

The Sphere Project (2011) Humanitarian Charter and Minimum Standards in Disaster Response. Geneva: The Sphere Project. http://www.sphereproject.org.

TENTS Project Partners. The TENTS Guidelines for Psychosocial Care following Disasters and Major Incidents. Downloadable from http://www.tentsproject.eu.

War Trauma Foundation and World Vision International (2010). Psychological First Aid Anthology of Resources. Downloadable from: www.wartrauma.nl and www.interventionjournal.com

World Health Organization (2010). mhGAP Intervention Guide for Mental Health, Neurological and Substance Use Disorders in Non-specialized Health Settings. Geneva: WHO Mental Health Gap Action Programme. http://www.who.int/mental_health/mhgap

NOTES	

This manual has been endorsed by...

Action Contre la Faim	ACTION	
American Red Cross	American Red Cross	
CARE Austria	€ care	
Church of Sweden	Church of Sweden	
HealthNet TPO	HealthNet TPB	
International Committee of the Red Cross	(ICRC	
International Medical Corps	M International International Corps	
International Organization for Migration	1001-001	
Medicos del Mundo	0	
Mercy Corps	MercyCorps .	
NGO Forum for Health	""HEALTH	
Office of the United Nations High Commissioner for Human Rights	(a) 100 tops	
Plan International	Plon	
Regional Phsychosocial Support Initiative - REPSSI	REPSSI	
Terre des Hommes	-	
UNICEF	unicef 😥	
United Nations Department of Management	(42)	
United Nations Department of Safety and Security	UNDSS	
United Nations High Commissioner for Refugees	(M) UNHOR	
War Child	WAR	

